

All IBO examination questions are published under the following Creative Commons license:



CC BY-NC-SA (Attribution-NonCommercial-ShareAlike) - https://creativecommons.org/licenses/by-nc-sa/4.0/

The exam papers can be used freely for educational purposes as long as IBO is credited and new creations are licensed under identical terms. No commercial use is allowed.

Theoretical Test - Part B

Cell biology

B 1. [3 points] The diagram pertains to the replication of double-stranded DNA. DNA shown with *arrows* indicates the newly synthesized strands and the direction of replication.

Match each site of action with the appropiate enzyme.



4	 _					
1		\sim	m	ra	se	

- 2. DNA topoisomerase.
- 3. DNA polymerase.
- 4. DNA helicase.

5.	DN	A lic	iase.
----	----	-------	-------

this enzyme functions at the square marked I on the diagram.
this enzyme functions at the square marked ${\bf II}$ on the diagram.
this enzyme functions at the square marked III on the diagram.

B 2. [6 points] The two compartments (A and B) of a tank contain each one liter of solution and are separated by a membrane whose permeability characters are to be identified.

One has placed in A: 300 g heparin (MW: 6000)

in B: 22.5 g formamide (MW: 45) and 5.8 g NaCl (MW: 58).

At equilibrium, a small rise in liquid level is observed in compartment A. Mark your answer by putting an ${\bf X}$ in the appopriate box.

a) At the start of the experiment,	the molar concentration in compartment A
is equal to:	

0.05 molar.
0.5 molar.
2 molar.
5 molar.

12^{th} International Biology Olympiad

b) At the start of the experiment, the molar concentration in compartment B is equal to:			
0.2 molar.			
0.5 molar.			
0.6 molar.			
0.7 molar.			
2.1 molar.			
c) According to the results of the experiment, what are the conclusions that can be made concerning the permeability characteristics of the membrane that was used?			
the membrane is permeable to compounds that have a molecular weight lower than 6000 daltons.			
the membrane is permeable only to molecules that are not ionised.			
the membrane is permeable only to molecules that are ionised.			
the membrane is only permeable to water.			
d) At the final equilibrium, the concentration of formamide in compartment B:			
will be unchanged.			
will be decreased by half.			
will be doubled.			
will be impossible to calculate.			
$\mbox{\bf e)}$ With respect to the molecules that have been placed in the two sides of the container, this membrane:			
has the same permeability characteristics as the plasma membrane of a red blood cell.			
is more permeable than the plasma membrane of the red blood cell.			
is less permeable than the plasma membrane of the red blood			

12th International Biology Olympiad has the same permeability characteristics as as the plasma membrane of a onion cell. has the same permeability characteristics as the plasma membrane of a red blood cell and a onion cell. f) What would happen if a few red blood cells were placed in compartment B at the beginning of the experiment? they would all explode. some would swell while others would explode. they would all shrink. some would shrink while others be normal. they would have a normal shape and size. **B 3.** [6 points] The bacterium *Escherichia coli* adapts to lactose present in his medium by means of the lactose operon. Cytoplasmic components used for the function of this operon are randomly distributed among boxes of the following table. Each component is designated by a number. 1. β-galactosidase gene 10. Plasmic membrane 2. Repressor 11. RNA polymerase 12. Ribosomal apparatus 3. Operator 13. Transacetylase gene (lacA) 4. Lactose 14. Transacetylase **5.** Lactose-permease 6. Repressor messenger RNA **15.** β-galactosidase 16. Glucose 7. Regulator gene 8. Promotors 17. Messenger RNA, β-galactosidase, permease and transacetylase 9. Lactose-permease gene 18. Galactose What are the elements present in the cytoplasm of the bacteria growing on a medium without lactose (put an **X** in the appopriate boxes). 2 1 10 11 12 13 14 15 16 17 18

B 4. [5 points] Match each item in column A with one in column B to which

12th International Biology Olympiad

it is most closely associated. (Put the corresponding numbers of column B in the boxes in front of column A).

Column A		Column B		
A leucoplasts	1.	Krebs cycle		
B. rough ER	2.	bacterial DNA anchorage		
C. genome	3.	microtubule-organizing center		
D. mitochondria	4.	protein modification and targeting		
E. centriole	5.	complete set of genetic instructions		
F. mesosome	6.	starch storage		
G. lysosome	7.	immunoglobulin		
H. microfilament	8.	lipid synthesis		
I. smooth ER	9.	digestive enzymes		
J. Golgi apparatus	10	. cytoskeleton		

B 5. [2 points] Mannitol / salt agar is a culture medium that contains a high salt (NaCl) concentration, mannitol (a fermentable sugar) and a chemical pH indicator that is yellow at acidic conditions and red at alkaline conditions. (Acids are released when microorganisms ferment mannitol). This medium also contains other carbohydrates that allow growth of nonfermenting, halophilic organisms (i.e nonfermenting organisms that tolerate high salt concentrations). Nonhalophilic organisms will not grow on mannitol / salt agar.

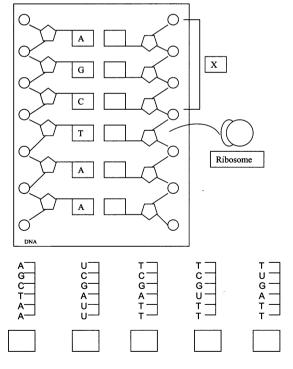
For each of the following situations, assume that the organisms described are the only organisms involved.

Place the number of the term in front of the box of the sentence that best describes the way the medium is being used.

- 1. selective medium
- 2. differential medium
- 3. both selective and differential medium
- 4. neither selective nor differential medium

onto mannitol salt agar you inoculate a halophilic fermenter, a halophilic mannitol nonfermenter and a nonhalophilic mannitol fermenter.
onto mannitol salt agar you inoculate a halophilic mannitol fermenter and a halophilic mannitol nonfermenter.
onto mannitol salt agar you inoculate a halophilic mannitol nonfermenter that is pigmented yellow, and a halophilic mannitol nonfermenter that is pigmented red. These two organisms show the same pigmentation (yellow and red, respectively) on a general purpose medium such a nutrient agar.
onto mannitol you inoculate a halophilic mannitol nonfermenter and a nonhalophilic mannitol fermenter.

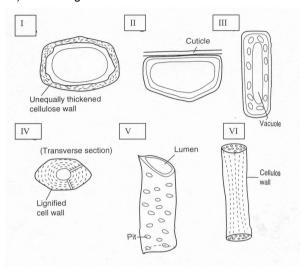
B 6. [1 point] The diagram below represents a function of the nucleic acid, DNA. Based on the diagram, what is the most likely nucleotide sequence of the messenger RNA. Put an X in the appropriate box.



Nucleus

Plant anatomy and physiology

B 7. [3 points] Observe the diagrams I to VI illustrating different types of plant cells and identify the cell types. Match the numbers in front of the cell types (A-F) with the figures.



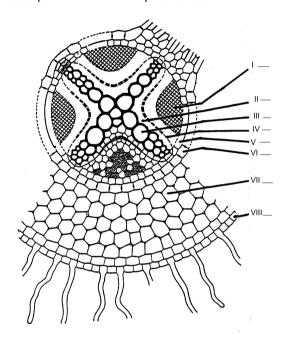
- A. sieve tube.
- B. collenchyma.
- C. sclereid.
- D. xylem vessels.
- E. epidermis.
- F. palisade cell.

B 8 A drawing of a cross-section of a (dicot) root is presented and 4 questions (a, b, c and d) relate to this figure. In this drawing several tissues and cell types have been marked (with a letter). A list of tissues and cell types have been numbered (1-14).

a)[4 points] Match the number with the markings on the drawing.

- 1. collenchyma
- 3. cortex
- 5. companion cells
- 7. trichome
- 9. endodermis
- 11. epidermis
- 13. root cap

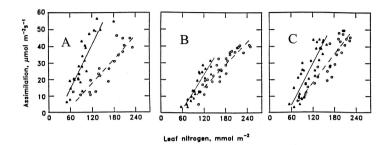
- 2. xylem
- 4. phloem
- 6. mesophyl
- 8. pericycle
- 10. cambium
- 12. xylem parenchyma
- **14.** pollen tube



b) [5 points] Nutrients are taken up from the soil or from nutrient solution and translocated to the aerial parts of the plant.

	which tissue (in the figure above) translocates the nutrients from root to shoot? Mark the correct roman number in the box.
	in this part of the root some cells contain suberine (cork-like substances). Which cells do contain suberine? Mark the correct roman number in the box.
	the (dicot) root, depicted in the figure contains dead cells. Which cells in this section are dead? Mark the correct roman numbers in the boxes.

B 9. The relationship between light saturated photosynthetic rate of single leaves and organic leaf nitrogen in two plant species (represented by open circles and solid triangles) is presented in 3 graphs (A, B and C) below. Photosynthesis was measured at three temperatures: 20 °, 27 ° and 34 °C. One of the two plant species used is a C_3 plant, the other a C_4 plant.



a) [1 point] Which symbol represents the C_4 plant, O or \triangle Mark the correct answer with a cross in the appropriate box.

	0
Г	•

b) [3 points] Which temperature corresponds to which graph? Mark the right combination with crosses in the appropriate boxes.

	20 °C	27 °C	34 °C
Α			
В			
С			

B 10. [1 point] Even when starving, snails still stay green for some time. Only after longer periods of starving they take up a brown-yellowish color. Scientists investigated the weight loss (wl) of starving snail. Which results could they have observed comparing starving green (gr) with starving brown-yellow (by) snails? Mark your answer with a **X** in the box.

wl(gr) = 0; $wl(by) > 0$
wl(gr) > 0; $wl(by) = 0$
wl(gr) > 0; $wl(by) > 0$
wl(by) > wl(by) > 0

12th International Biology Olympiad

B 11. [5 points] Match the terms numbered 1,2,3 with the phrases under column A

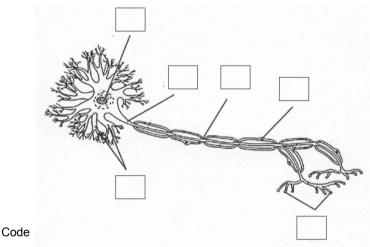
Α		В
contain palisade parenchyma	1.	roots
possess a cuticle	2.	stems
possess a pronounced periderm	3.	leaves
contain an x-shaped central core of xylem	1	
modified to a potato		
contain Casparian strips		
modified to a carrot		
contain an atactostele		
contain growth rings		
modified to corms (e.g. Crocus)		

B12. DELETED

Belgium, July 8 - 15, 2001

Animal anatomy and physiology

B 13. [3 points] Write down the correct code on the lines of the drawing.



- Ranvier node.
- nucleus.
- 3. dendrites
- axon initial segment.
- Schwann cell.
- terminal button.

B 14. [1 point]

- 1. most of the invertebrates neurons are not myelinated.
- myelin sheats wrap the full length of the axon except in its end and in the Ranvier nodes.
- there are no ribosomes neither in the axons nor in the nerve endings.
- **4.** some neurons of the nervous system don't have any axon. From the list above, which is the correct combination of statements?

1, 2, 3
2, 4
1, 3, 4
all are correc

Belgium, July 8 - 15, 2001

12^{th} International Biology Olympiad

related to front of the	points] Choose a word or phase from the each word or phrase in the left column ne word or phrase in the blank space in the left (each word can be used only or	by in fr	placing a number in ont of each word or
	macrophage	1.	yellow marrow
	specific receptor on a B cell surface	2.	contains large number of granules
	cytokines	3.	astrocyte
	site of differentiation for lymphocytes	4.	oligodendrocyte
	neutrophil	5.	microglia cell
	a major protein in plasma	6.	complement
	target of HIV virus	7.	B cell
	fat tissue inside a bone	8.	antibody
	macrophage in brain	9.	chemicals secreted by sev- eral types of cell in immune system
		10	.T cell
		11.	peptides and proteins
		12	spleen or thymus
		13	bone marrow
		14	. albumin

B 16. DELETED

B 17. [1 point] Two types of muscles participate in the locomotion of an earthworm. When moving forward, the earthworm first squeezes the front segments into a long tube (I) and than drags its back part (II). Which muscles are contracted (C) and relaxed (R) in I and II respectively?

Longitudin	I al muscles/circular muscles	II Longitudinal muscles/circular
	R/C	muscles R/C
	R/C	C/R
	C/R	C/R
	C/R	R/C
B 18 [1 po		usually appear in the glomerular
	urea	
	glucose	
	amino acids	
	plasma proteins	
a stimulus		re involved in the transmission of sents the correct sequence as a ay?
	sense organ; efferent neuron; muscle/gland	spinal cord; afferent neuron;
	muscle/gland; efferent neuron sense organ	; spinal cord; afferent neuron;
	sense organ; afferent neuron; muscle/gland	spinal cord; efferent neuron;
	sense organ; afferent neuron; muscle/gland	efferent neuron; spinal cord;

B 20. [5 points] Types of nonspecific defense mechanisms. Indicate whether each of the following is a general (G) physical (P) chemical (C) or biological (B) defense mechanism by putting a «X» in the appropriate boxes.

	General G	Physical P	Chemical C	Biological B
Skin				
Interferon				
Gastric acid				
Mucociliary Blanke	t \square			
Inflammation				
Fever				
Lysozyme				
Phagocytosis				
Bile				
Urine				



Relaxing at the Campus of the Vrije Universiteit Brussel after the theoretical test

Ethology

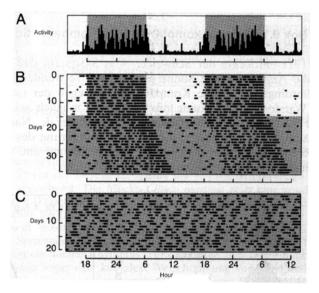
B 21. DELETED

B 22. [1point] The following diagrams show the circadian rhytmic activity of rats. The gray background represents dark phases.

Diagram 1: single record of locomotive activity within 48 hours

Diagram 2: summary activity over a period of 35 days

Diagram 3: activity of an arythmic rat after destruction of the Nucleus suprachiasmaticus



From the given information one can conclude that a normal rat has an endogenous period of rythmicity of:

Put a **X** in the appropriate box.

less than 24 hours
exactly 24 hours
more than 24 hours
the period varies strongly
there is not enough information for a conclusion

Genetics - evolution

B 23. [3 points] Consider the following set of eight hybridised human-mouse cell lines:

C	hromoso	me								
Cell line										
	1	2	6	9	12	13	17	21	Χ	
Α	+	+	-	q	-	p	+	+	+	
В	+	-	р	+	-	+	+	-	-	
С	-	+	+	+	р	-	+	-	+	
D	+	+	-	+	+	-	q	-	+	
Е	р	-	+	-	q	-	+	+	q	
F	-	р	-	-	q	-	+	+	р	
G	q	+	-	+	+	+	+	-	-	
Н	+	q	+	-	-	q	+	-	+	

Each cell line may carry an intact (numbered) chromosome (+), only its long arm (q), only its short arm (p), or it may lack the chromosome (-). The following human enzymes were tested for their presence (+) or absence (-) in cell lines A-H.

Identify the chromosome carrying each enzyme locus. Where possible, identify the chromosome arm.

Cell I	ine							
Enzyme	Α	В	С	D	Ε	F	G	Н
Steroid sulphatase	+	-	+	+	-	+	-	+
Phosphogluco- mutase-3	-	-	+	-	+	-	-	+
Esterase D	-	+	-	-	-	-	+	+
Phosphofructo-kinase	+	-	-	-	+	+	-	-
Amylase	+	+	-	+	+	-	-	+
Galactokinase	+	+	+	+	+	+	+	+

B 24. [2 points] A certain haploid fungus is normally red due to a carotenoid pigment. Mutants were obtained that were different colours due to the presence of different pigments: orange (?), pink (P), white (W), yellow (Y), and beige (?). Each phenotype was inherited as if a single gene mutation governed it. To determine what these mutations signified, double mutants were constructed with all possible combinations, and the results were as follows:

Mutat	ions:	P-	W-	Y-	В
В	-	pink	white	yellow	beige
P-	-	-	white	pink .	pink .
W-	-	-	-	white	white
Y-	-	-	-	-	yellow

a) Determine the sequence of the five mutations in pathway of pigment biosynthesis. Mark with ${\bf X}$ correct answer.

12^{th} International Biology Olympiad

	W - P - Y - B - O					
	O - B - Y - P - W					
•	b) Determine the sequence of the colour intermediates in the biochemical pathway of pigment biosynthesis. Mark with X correct answer.					
	white, pink, yellow, beige, or	ange,	red			
	orange, pink, yellow, white, b	eige,	red			
	beige, white, orange, pink, ye	ellow,	red			
	white, orange, yellow, pink, b	oeige,	red			
it is mos	points] Match each item in colu t closely associated. Mark the exes on the left side of column	corre	with one in column B to which esponding numbers of column			
	Column A	Colur	nn B			
	A 5—bromouracil	1	translation termination			
	B. alternative form of a gene	2	intercalating agent			
	C. auxotroph	3	substitution one amino acid for another			
	D. ethidium bromide	4	chromosome aberration			
	F nonsense mutation	-	substitution one nurine for			

pyrimidine

7 base analog

8 allele

6 nutritional mutant

F. missense mutation

G. inversion

H. transversion

25 %

100 %

50 %

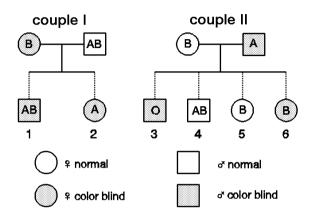
12th International Biology Olympiad

B 26. [3 points] Study the following pedigree of a trait which has 100% penetrance. : unaffected female : affected female : unaffected male : affected male a) The probable mode of inheritance of this trait is: X-linked dominant autosomal recessive X-linked recessive autosomal dominant **b)** What are the genotypes of the mother and father of V-3? Aa and a/Y AA and AA aa and A/Y Aa and Aa c) If the individual V-2 marries a homozygous normal person, what is the probability that their first child will be a carrier?

Belgium, July 8 - 15, 2001

12th International Biology Olympiad

B 27. [1point]Three alleles are determining the ABO-blood groups: I^A, I^B and i. Colour blindness is caused by a recessive X-chromosomal allele. Inspect the following family trees where colour blindness and blood groups have been indicated.



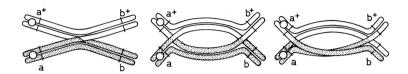
Directly after birth a baby of couple I must have been changed with a baby of couple II. Indicate the numbers of the changed babies.

Answer: &

B 28. [1 point] A dominant gene , A, causes yellow coat colour in rats. The dominant allele of another independant gene , R, produces black coat colour. When the two dominants occur together, they interact to produce gray. When the two recessives interact, they produce cream colour. A mating between a gray male and a cream female produced a litter in which 3/8 of the offspring were yellow, 3/8 were gray, 1/8 were black and 1/8 were cream. If the genotype of the female was "aarr", what was the genotype of the male?

AARR
AaRr
AaRR
AARR
AARr
Aarr

B 29. [1 point] What are the frequencies of recombinant chromatids for the genes a and b if single crossing over, double crossover between two chromatids and double crossover between three chromatids take place as shown in the figure below?



С	rossing ove	r Double crossing over	Double crossing over
		between 2 chromatids	between 3 chromatids
	25 %	50 %	75 %
	50 %	50 %	75 %
	50 %	0 %	50 %
	75 %	25 %	0 %

Ecology

B 30. [1 point] The growth of an animal population depends on the biological characteristics of the individuals within such as: life expectancy, fecundity (number of births given by a female during its life), the duration of the reproductive period, the distribution of the fecundity along the female age, the development time (the time between birth and thelaying of the first egg) and the age at the first egg laying. Moreover, the age structure of the population (i.e. the distribution of the age according to the age pyramids will influence the way these characteristics will be expressed.

Let us consider two populations A and B. Which one of these two populations will undergo the more rapid growth in relationships with the following statements, all other elements being constant?

population A is mostly composed of young individuals whereas
population B is characterised by a stable age structure.

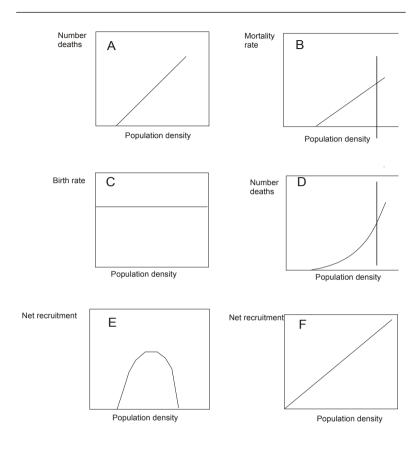
es
all ult
out
en als la- lo- to se

B 32. [1 point] In order to measure the biodiversity in tropical forest, the following experiments was undertaken. A canopy tree was isolated using a plastic sheet before fumigation with an insecticide. All insects killed were collected.(this experiment was conducted by Terry Erwin and his staff from Smithsonian Institution, Panama). Investigators mostly concentrate on Coleoptera. They collected 1200 species. By studying that group, they observed that 20 % of phytophagous Coleoptera were specific of that tree's species. They concluded that each tree species in tropical forest welcomes 160 species of Coleoptera that are specific of the tree considered. Knowing that 40 % of the insect species already described on earth are Coleoptera they infer that, in average, each tree harbours 400 insect species. In tropical forest, only 2/3 of the insect are living in the canopy. Thus if the tree is taken in its totality (branches, trunk, roots, etc.) it would shelter 600 insect species.

12^{th} International Biology Olympiad

Finally, as presently 50.000 tree species are identified in tropical forest, the total number of insect species should be of 30.000.000. Less than one million of insect species are actually described meaning that we know a very little part of the total earth biodiversity. Which among the following propositions is not correct?
30 millions of insects is an underestimation as it does not take into account species living in other countries.
30 millions is an overestimation as most tree species share common species.
this experiment does not give an overall view because it is too limited in space and time but it just showed that we are lacking data on biodiversity.
0 millions is an overestimation as it does not take into account the species already described.
B 33. DELETED
B 34. DELETED
B 35. DELETED
B 36. [6 points] For each figure answer YES or NO to the following question: Does the figure show that population density is affected by birth or death rates, thereby representing a mechanism able to regulate population's size.
YES NO
A.
□ B.
c.
D.
E.

12^{th} International Biology Olympiad



12th International Biology Olympiad

Biosystematics

B 37. [4 points] The following table contains a list of some cellular structures and processes. Make a comparison between Eubacteria, Archaeobacteria and Eucaryotes by making a cross (X) in appropriate boxes of the table, if these structures/processes are present in those domains.

Cellular structures and processes	Eubacteria	Archaeobacteria	Eucaryotes
RNA			
Introns			
Ribosomes			
Mitochondria			
Diploid stages			
Chlorophyll-based	I		
Photosynthesis			
Methanogenesis			
Nitrogen fixation			

B 38. [5 points] Among the members of the Animal Kingdom, some have body cavities, some do not. The following animals (1 - 9) possess different types of body cavities.

- 1. Rotifers
- 2. Gastropods
- 3. Insects
- 4. Sponges
- Nematodes
- 6. Corals
- 7. Oligochaetes
- 8. Planaria
- 9. Sea anemones

Identify which animals of the list above belong to what group of body cavity by filling in the blanks with the corresponding numbers. Each group may have more than one related animal.

Animals with true coeloms (coelomates)
Animals with pseudocoeloms (pseudocoelomates)
Animals with no coeloms (acoelomates)
Animals with gastrovascular cavities
Animals with spongocoel

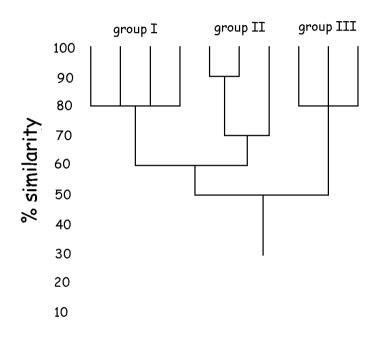
B 39. [3 points] Taxonomical classification of organisms can be realised in different ways.

One method is to take in consideration selected characteristics of a number of organisms and construct a grid (data matrix) showing the percentage of similarity between these characteristics.

An example of such a similarity matrix of 10 organisms 1 to 10 is:

1	100									
2	54	100								
3	80	55	100							
4	63	57	62	100						
5	62	57	64	74	100					
6	81	55	85	63	64	100				
7	50	86	51	56	56	54	100			
8	83	56	86	65	67	87	54	100		
9	50	87	50	56	56	52	85	54	100	
10	61	56	62	90	72	65	55	67	55	100
	1	2	3	4	5	6	7	8	9	10

Based on this matrix it is possible to produce a tree like diagram showing one group of four related organism (group I), one group of three (two + one) related organisms (group II) and another group of three organisms (group III) in the following way:



Indicate which organisms belong to group I, II and III:

Group I:.....

Group II:....

Group III:....

B 40. [5 points] Every insect Order is characterised by a specific structure and function of wings.

Insects	Order	Number
dragonflies	Odonata	1.
grasshoppers	Orthoptera	2.
lice	Anoplura	3.
beetles	Coleoptera	4.
flies	Diptera	5.

for individuals of the order.

Complete the following statements by filling in the spaces, with the number of the appropriate insect order.

similar in size non-foldable fore wings and hind wings with netlike venation are characteristic for individuals of the order.
sclerotised fore wings and membranous hind wings with netlike venation are characteristic for individuals of the order.
secondary reduced wings combined with protruding-sucking mouth parts are characteristic for ectoparasitic individuals of the order.
hard fore wings having a protection function and membranous hind wings are characteristic for individuals of the order.
membranous fore wings and hind wings transformed into halters having a function of stabilisation during flight are characteristic



The test is over, unstress yourself